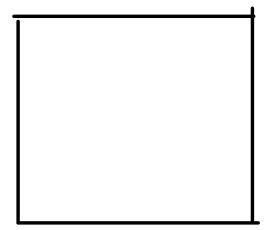
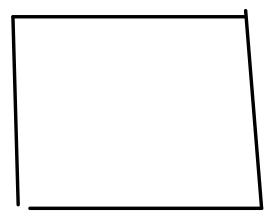
Age 35	s of em <sub>j</sub>	ployees	who w	ere don	ors du	ring a r	ecent b	lood dr	·ive•				
35 26 38	53 31 44	62 36 32	43 48 35	22 41 41	43 23 37	24 39 29	32 31 46	36 45 24	38 30 58	39 44 44	56 35 42	25 62	64 50

T	CLASS	FREQ	Relative FREQ	CUMULATIVE FRED
		1	<u>\</u>	

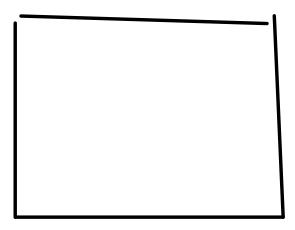
Frequency Histogram



Relative Frequency Histogram



Cumulative Frequency histogram



	CLASS	FREQ	Relative FREQ	CUMULATIVE FRED
$\left  \right $				